

# The presenters









## Get in touch!



- Use the Q&A panel
- Share your thoughts, experiences, suggestions!
- ▲ Time permitting, we will respond to questions at the end of this webinar
- ▲ Recording and Q&A will be published online www.cencenelec.eu:

Home > About us > Our services > Training > Webinars for standard drafters



## Table of content



- **▲** Templates:
  - STD template
  - Simple template
- Internal regulations
  - Where to find them
  - ▲ Tips for standard drafters
- Competition law
- Conformity assessment
- ▲ Patent rights
- Graphical symbols



# Templates – STD template



## ■ What is the purpose of the template?

- ▲ Serves as a helpful tool for drafters of ENs
- ▲ Ensures correct layout & allows for more efficient drafting
- Designed to suit the rules in the Internal Regulations Part 3, Rules for the Structure and Drafting of CEN-CENELEC publications (2017)
- Based on the ISO template



# Templates – STD template – Where to find it?



REFERENCE MATERIAL

MAINTAINING DELIVERABLES

- ✓ Publicly available on the CEN BOSS for both CEN and CENELEC members to freely access:
  - http://boss.cen.eu/reference %20material/FormsTemplate s/Pages/default.aspx

- **▲ For CENELEC Annex Z:** 
  - https://www.cenelec.eu/me mbersandexperts/resourcear ea/formsandtemplates.html



Home > Reference material > Forms and templates

Forms and templates

DEVELOPING DELIVERABLES

TECHNICAL BODY ORGANIZATION

#### TECHNICAL WORK

- > Zip file with all forms and templates
- > Generic Annex ZA German translation
- > Annex ZA under an Ecodesign Regulation German translation
- > Annex ZA under an Energy Labelling Regulation German translation
- > Annex ZA under the Medical Devices Directive German translation
- > Annex ZA under the Construction Products Regulation
- > Commenting Form
- > CEN-CENELEC Statement and Licensing Declaration form
- > CEN/TR Voting report
- > Environmental checklist
- > Exploitation Rights License Agreement
- > New activity field proposal (former Form A)
- > Proposal for a new work item (former Form N)
- > STD Template (Standard template) Overview of the revised template
- > Transmission Notice

# Templates – STD template – How to use it?



▲ The STD template appears as an Add-In in Word



- A By filling in the "Doc.Info" tab, drafters will provide the main information for the document, such as: the reference number, the stage code, the titles and the superseding information.
- By using the "Elements" tab, drafters will start building the structure of the document (i.e. Normative references, Terms and definitions clauses, etc.)



# Templates – Simple template – Where to find it?



- Publicly available on the CEN BOSS for both CEN and CENELEC members to freely access:
  - http://boss.cen.eu/reference%20materia l/FormsTemplates/Pages/default.aspx

DEVELOPING DELIVERABLES MAINTAINING DELIVERABLES TECHNICAL STRUCTURES STARTING NEW WORK REFERENCE MATERIAL Home > Reference material > Forms and templates Reference documents Guidance documents Forms and templates Forms and templates Formatted Decisions Profiles TECHNICAL BODY ORGANIZATION TECHNICAL WORK > Zip file with all forms and templates > Generic Annex ZA - French translation -German translation > Annex ZA under an Ecodesign Regulation - French translation - German translation > Annex ZA under an Energy Labelling Regulation - French translation - German translation > Annex ZA under the Medical Devices Directive - French translation - German translation > Annex ZA under the Construction Products Regulation - French translation > Commenting Form > CEN-CENELEC Statement and Licensing Declaration form > Draft Standardization Request - BT Commenting form > Environmental checklist > Exploitation Rights License Agreement > New activity field proposal (former Form A) > Proposal for a new work item (former Form N) STD Template - (Standard template) - Overview of the revised template CEN Simple template for drafting standards - French translation

> Transmission Notice

# Templates – Simple template – How to use it?



CEN/TC XXX

Date: 20XX-XX

pren XXXXX: XXXX

Secretariat: XXX

#### Introductory element — Main element — Complementary element

 $\label{eq:ent-def} \begin{tabular}{ll} Einführendes Element — Haupt-Element — Ergänzendes Element \\ Elément introductif — Élément central — Élément complémentaire \\ \end{tabular}$ 

ICS:

- It is a flat Word document
- ▲ Drafters can type the information directly into the document or cut & paste
- ▲ TC can provide the title, standard reference, TC name



# Templates – Simple template – How to use it?

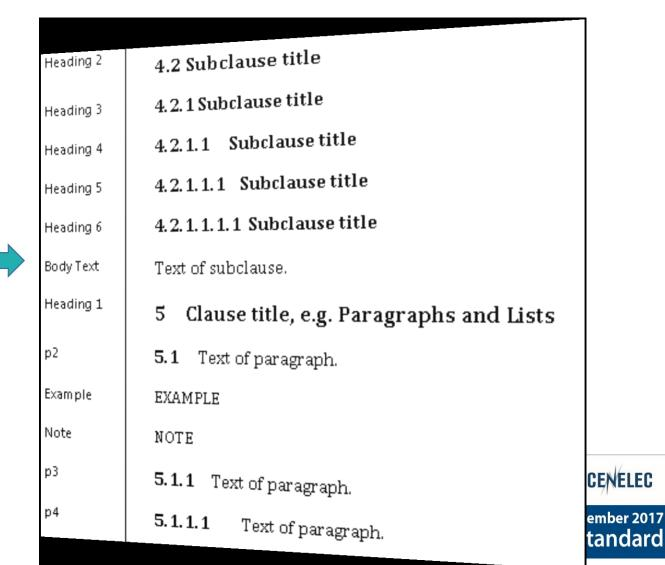


All of the elements have a particular Word style



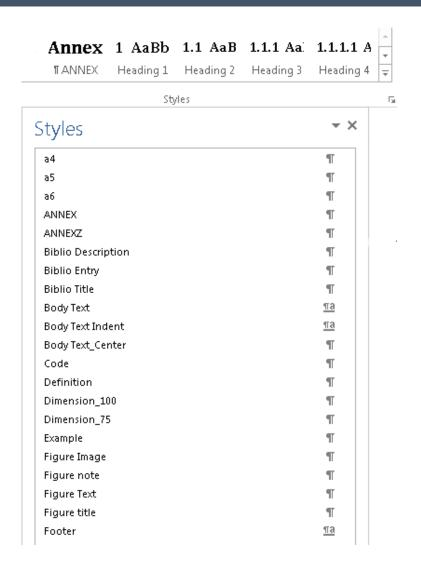


For unnumbered paragraphs, use Body Text

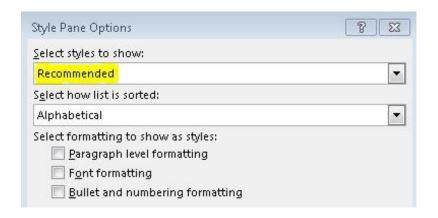


# Templates – Simple template – How to use it?





■ Use the Word Style palette to choose the appropriate style for your text



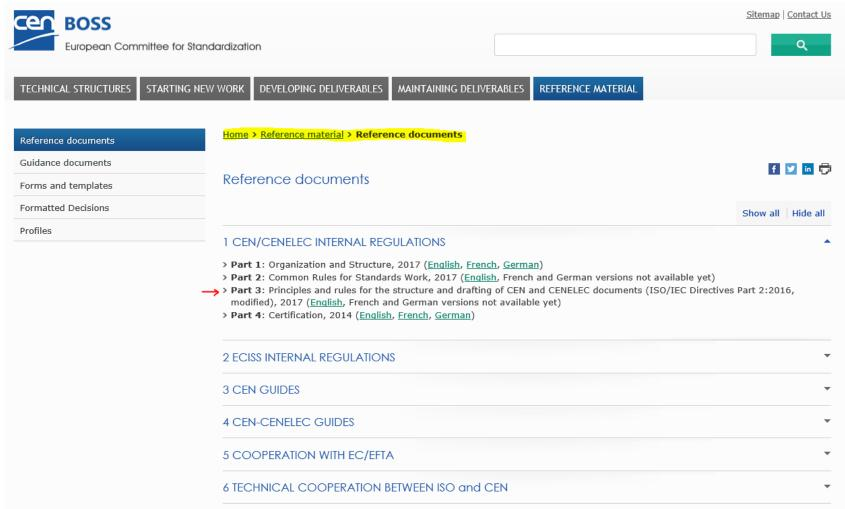
 ■ The CCMC Editor will check the styles



## Internal Regulations Part 3



### ▲ Reference document for drafting Standards







### European foreword

- ▲ Mandatory
- Superseding note
- ▲ List of technical changes (if revision)

This document (prEN XXXX:20YY) has been prepared by Technical Committee CEN/TC NNN "[TC title]", the secretariat of which is held by XXX(RESP).

This document is currently submitted to the CEN Enquiry.

This document will supersede EN XXXX:YYYY.

This document has been prepared under a mandate given to CEN by the European Commission and the European Free Trade Association, and supports essential requirements of EU Directive(s).

For relationship with EU Directive(s), see informative Annex ZA, B, C or D, which is an integral part of this document.

For candidate harmonized European Standards







### ▲ Scope

- ▲ Mandatory
- Defines in a succinct way the subject and limits of applicability of the document
- Series of statements of fact
   ■ Series of statements of statemen









- Normative references
  - ▲ Mandatory
  - ▲ List of documents which are cited normatively in the document
  - Introductory text

The following documents are referred to in the text in such a way that some or all of their content constitutes requirements of this document. For dated references, only the edition cited applies. For undated references, the latest edition of the referenced document (including any amendments) applies.

There are no normative references in this document

 ■ References to non International or European Standards will need to be confirmed by a TC decision





#### Terms and definitions

- ▲ Mandatory
- ▶ Provides definitions necessary for the understanding of certain terms used in the document
- ▲ Introductory text

For the purposes of this document, the following terms and definitions apply.

ISO and IEC maintain terminological databases for use in standardization at the following addresses:

- IEC Electropedia: available at http://www.electropedia.org/
- ISO Online browsing platform: available at http://www.iso.org/obp

No terms and definitions are listed in this document.

ISO and IEC maintain terminological databases for use in standardization at the following addresses:

- IEC Electropedia: available at http://www.electropedia.org/
- ISO Online browsing platform: available at http://www.iso.org/obp





### Terms and definitions

### ▲ Example

**EXAMPLE 1** 

3 Terms and definitions

For the purposes of this document, the following terms and definitions apply.

3.1

management performance indicator

MΡ

environmental performance indicator that provides information about the management efforts to influence an organization's environmental performance

[SOURCE: ISO 14031:1999, 2.10.1]



Remember to check the ISO OBP for existing terms and definitons





### ▲ Notes

- ▲ Give additional information intended to assist the understanding or use of the text of document
- ▲ If one note in a subclause

NOTE The size of the label was chosen so that it will fit most sizes of syringe without obscuring the graduation marks."

▲ If several notes in a subclause

NOTE 1 NOTE 2







## Hanging paragraphs

■ To be avoided for references purposes

Incorrect	
5 Uncertainty of the certified value	
	nanging paragraph
5.1 Budget of uncertainty	
[]	

Correct

- 5 Uncertainty of the certified value
- 5.1 General

The combined expanded uncertainty of the measurement is calculated

5.2 Budget of uncertainty

[...]



## Competition law



#### **EXAMPLE:**

**Don't**: "The appropriate smartphone case can be bought in Apple stores, for example, Avenue de la Toison d'Or 26/28 Bruxelles".

For more information and for a complete list of DOs and DON'Ts regarding competition law, refer to CEN-CENELEC Guide 31:

ftp://ftp.cencenelec.eu/EN/EuropeanStandardization/Guide s/31 CENCLCGuide31.pdf



CEN-CENELEC GUIDE 31

Competition law for participants in CEN-CENELEC activities

Edition 1, 2015-12

CEN and CENELEC decided to adopt this CEN-CENELEC Guide through CEN/AG Resolution 49/2015 and CLC/AG Decision AG56/C05 respectively.



## Conformity assessment



#### 33 Aspects of conformity assessment

33.1 Documents containing requirements for products, processes, services, persons, systems and bodies

All documents containing requirements for products, processes, services, persons, systems and bodies shall be written in accordance with the "neutrality principle", such that conformity can be assessed by a manufacturer or supplier (first party), a user or purchaser (second party), or an independent body (third party).

NOTE 1 First-party, second-party and third-party conformity assessment activities are defined in ISO/IEC 17000.

NOTE 2 The term "documents" is defined in 3.1.1.

Such documents shall not include requirements related to conformity assessment other than requirements which are necessary to provide repeatable and reproducible conformity assessment results.



# Conformity assessment



- ▲ Normative reference to EN ISO 9001
- ▲ Normative reference to EN/ISO/IEC 17025 series

Reference documents	Home > Reference material > Guidance documents
Guidance documents	
Forms and templates	European Standards and conformity assessment
Formatted Decisions	This document provides guidance on the drafting of European Standards addressing conformity assessment aspects.
Profiles	



# Conformity assessment



#### 3 PRACTICAL APPLICATION

**3.1** TC secretaries should check their draft standards for compliance with this policy at the earliest possible stage, or at the latest prior to sending them to the CEN-CENELEC Management Centre (CCMC) for Enquiry or Formal Vote.

The appearance of the following words in the draft may indicate conformity assessment implications:

- > Accreditation
- > Approval
- > Auditing
- > Calibration
- > Certificate
- > Certification
- > Conformity
- > Conformity assessment bodies
- > Conformity assessment
- > Declaration
- > Evaluation
- > Inspection
- > Laboratory management
- > Qualifications
- > Registration
- > Sampling
- > Surveillance
- > Testing
- > Uncertainty
- > Validation, and
- > Verification

Where such terms and conformity assessment implications are identified, CEN-CENELEC/TC 1 shall be consulted.

**3.2** Committees wishing to specify conformity assessment requirements or unsure about compliance with the CEN policy shall consult CEN-CENELEC/TC 1 (via its Secretary Ms Shanti Conn) by filling in the dedicated form poor to sending the draft to CCMC. The exchange of emails and the initial form shall then be included with the files submitted to CCMC.



## Patent rights



- The CEN and CENELEC Patent Policy requests stakeholders participating in technical Committees, and in particular patent holders, to proceed to early disclosures and identification of patents that may be considered, at the best of their knowledge, to be essential for the future use of the deliverables under development. In doing so, greater efficiency in standards development is possible and potential patent rights problems can be avoided.
- For more information, refer to CEN-CENELEC Guide 8.

ftp://ftp.cencenelec.eu/EN/EuropeanStandardization/Guides/8 CENCLCGuide8.pdf

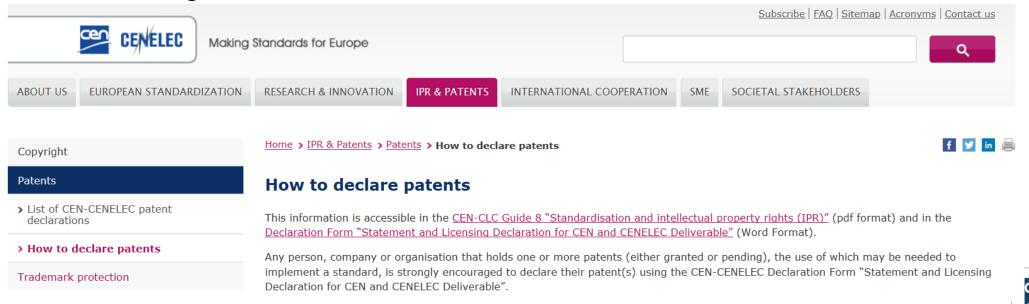


## Patent rights



#### **Declaration Form**

- Patent holders shall use the CEN-CENELEC Declaration Form to provide the necessary information to be included in the CEN and CENELEC Patent Information databases.
- Declaration Forms must be sent to the attention of the Director Standard of the CEN-CENELEC Management Centre.



WEBINAR FOR STANDARD DRAFTERS - 24 November 2017
Do's and don'ts of drafting a Standard

CENELEC

## Graphical symbols





#### ISO 7000 / IEC 60417 Graphical symbols for use on equipment



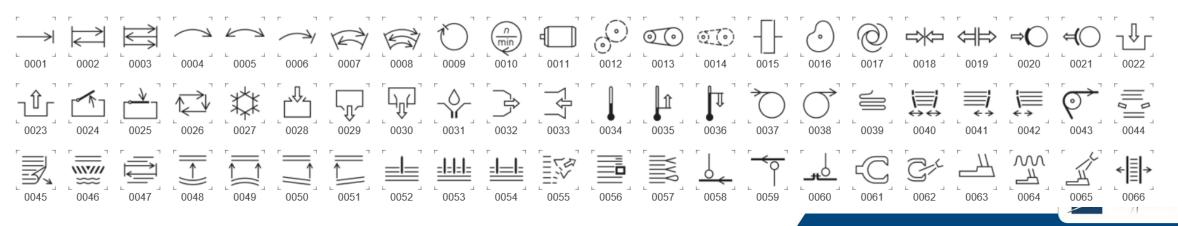


This collection includes both ISO and IEC graphical symbols that can be placed on equipment to indicate how to use it correctly and safely. It includes symbols for all types of equipment, from automobiles and home entertainment products to earth-moving machinery.

The symbols are available in four formats: .eps, .ai, and .dwg for ISO 7000, and PDF for IEC 60417.

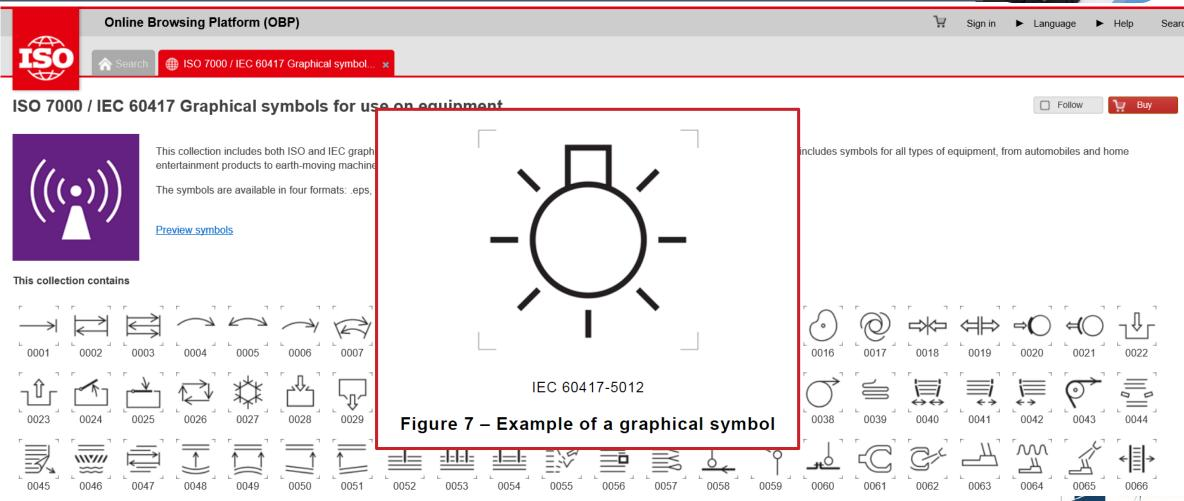
Preview symbols

#### This collection contains



## Graphical symbols





## Graphical symbols



#### 28.6.2 Graphical symbols

Graphical symbols for use on equipment shall be in accordance with IEC 60417 and ISO 7000. Public information symbols shall be in accordance with ISO 7001. Safety signs shall be in accordance with ISO 7010.

For purposes of consistency and coherence, IEC TC 3, IEC SC 3C and ISO/TC 145 are responsible for the standardization of graphical symbols and safety signs. If an adequate symbol or safety sign does not exist in the IEC and ISO databases, contact IEC TC 3, IEC SC 3C and ISO/TC 145 in order to register a standardized symbol.

https://boss.cen.eu/reference%20material/guidancedoc/pages/graphsymb.aspx



# Question time







## Thank you





#### Our 2017 Webinars include:

- Document exchange & collaboration between TCs & CCMC
- Drafting a Standard
- Editing and procedures at the Enquiry and formal Vote stages
- Editing and procedures at the proofing and publication stage
- Procedures at the voting and publication stages for Vienna and Frankfurt Agreement projects
- The DOs and DON'Ts of drafting a Standard

https://www.cencenelec.eu/aboutus/ourservices/Training/webinarstddrafters/Pages/default.aspx





## www.cencenelec.eu











Stéphanie Wuiame

Contact CCMC Publications Unit: <a href="mailto:production@cencenelec.eu">production@cencenelec.eu</a>

swuiame@cencenelec.eu